Game Templates PROFI Dynamic XS









■ 3 x Clip adapter (Art. No.: 36227)



■ 1 x Wheel axle 60 (Art. No.: 35065)



■ 1 x Holder



4x Game templates




1) Fix the cut out ring of fire in the 2) holder



Position your ball obstacle course

3) Set the ball rolling and try to hit the hole






1) Put the 3 clip adapters on the gray dots of your skittles alley



2) Remove the black building block from your ball obstacle course



3) Position your ball obstacle course and try to knock the skittles down with the ball







- 1) Put the target on the floor at a sufficient distance from your ball obstacle course
- Position your ball obstacle course and try to get the ball to stop on the 10



2) Remove the black building block from your ball obstacle course








- Make the goal from the wheel axle and the two clip adapters
- 2) The other clip adapter is your goalkeeper
- 3) Remove the black building block from your ball obstacle course
- 4) You can move your ball obstacle course alone the dotted line
- 5) Off you go: set the ball rolling and try to score a goal!











Dear fischertechnik Fan,

You're sure to want to try out all the game templates. Why don't you make your own video clip and send us a YouTube video link with your craziest ball obstacle course models or experiments by e-mail (info@fischertechnik.de). Please state "Dynamic-XS" in the subject line. Top-speed, simply huge, simply crazy, with looping or a jump we can't wait!

We'll then link the best video clips to our YouTube channel "fischertechnikTV".

Have fun with the fischertechnik ball obstacle course!

Your fischertechnik team